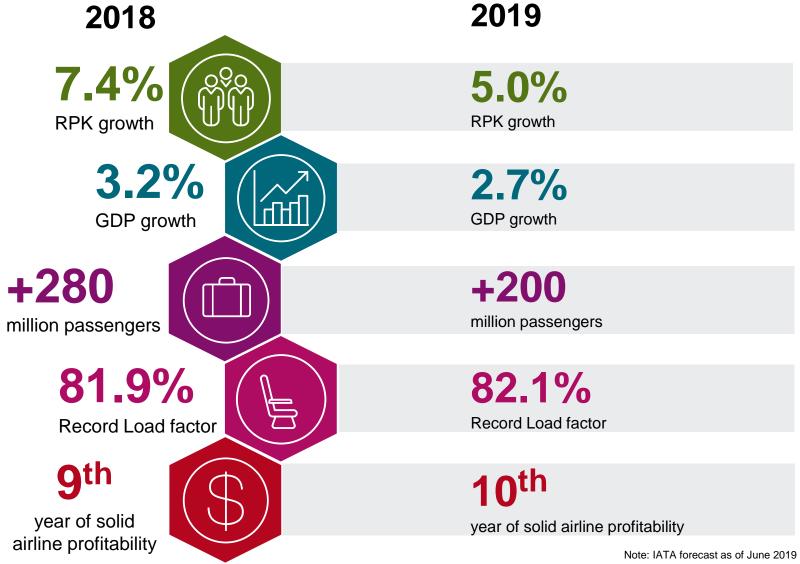


Christian Scherer
Chief Commercial Officer
Head of Airbus International

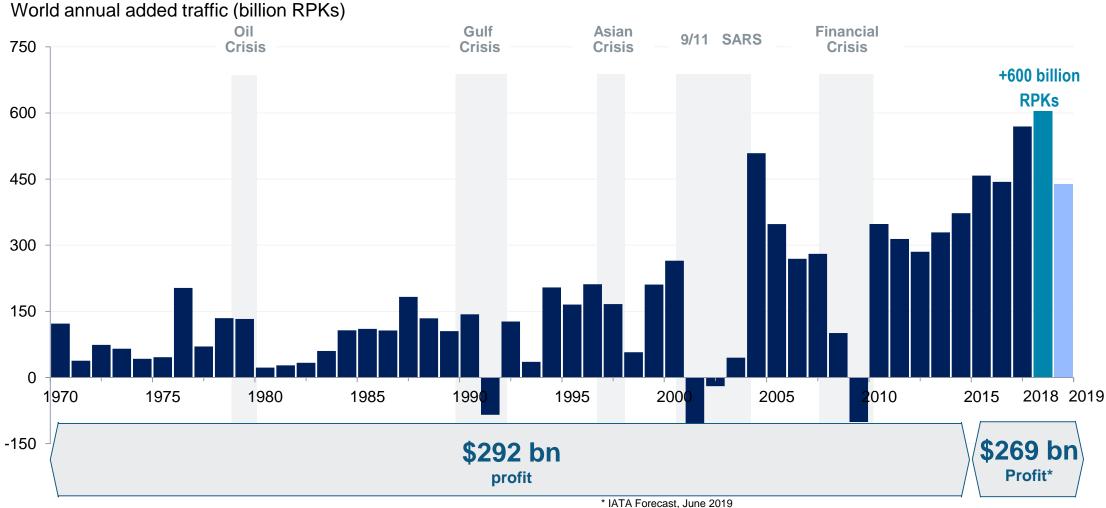


#### 2018 was a good year and 2019 looks to be another solid year





## 10 years of strong growth and solid profitability





#### **Drivers for Growth**

#### **Urbanisation**

- 2000:

47%

of World population in urban areas

- 2018:

55%

#### Wealth

- 2000:

~900 million

emerging countries Middle-Class

- 2018:

2.7 billion

#### Liberalisation

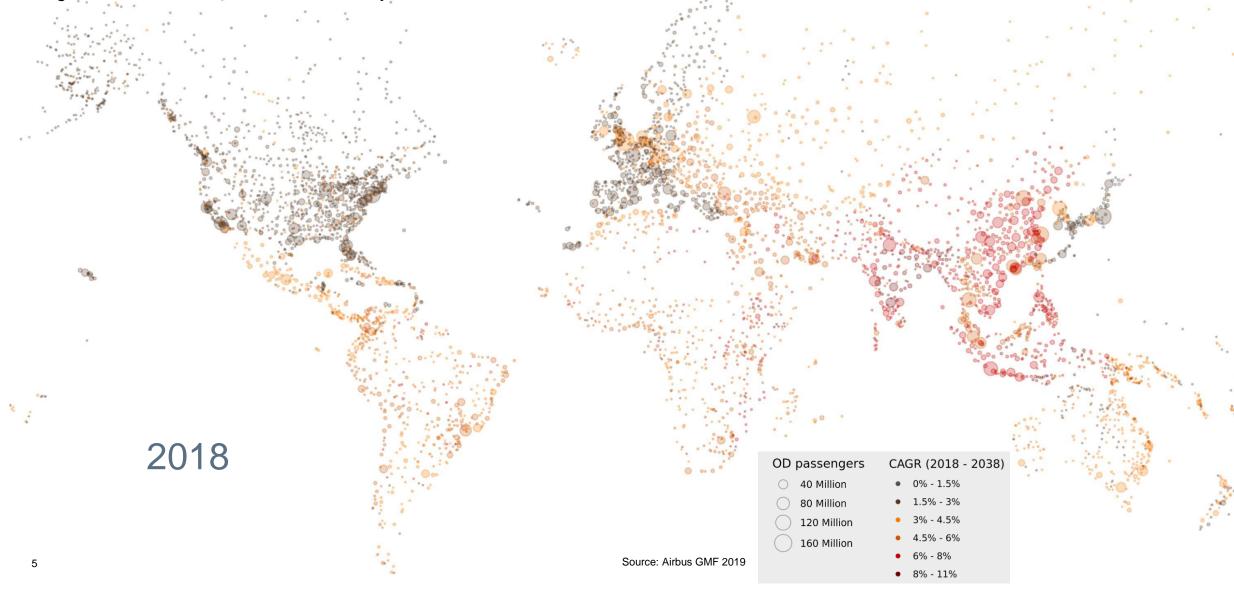
- On average

700 net routes

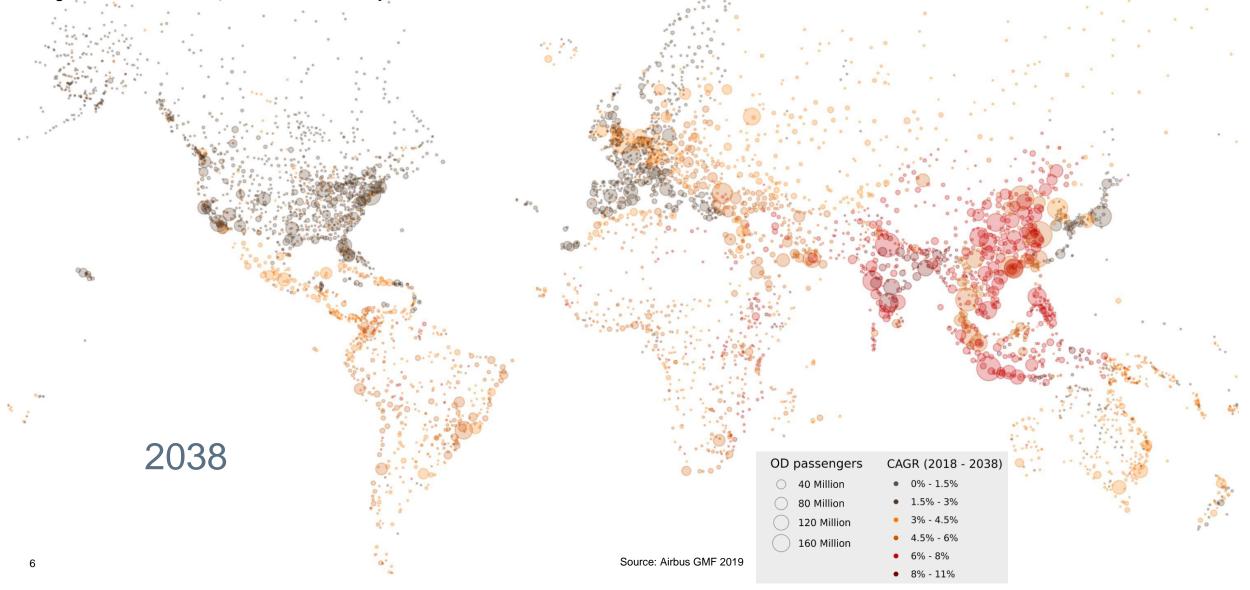
added each year since 2000



# Air transport becoming more balanced and resilient Origin & Destination traffic from/to each city

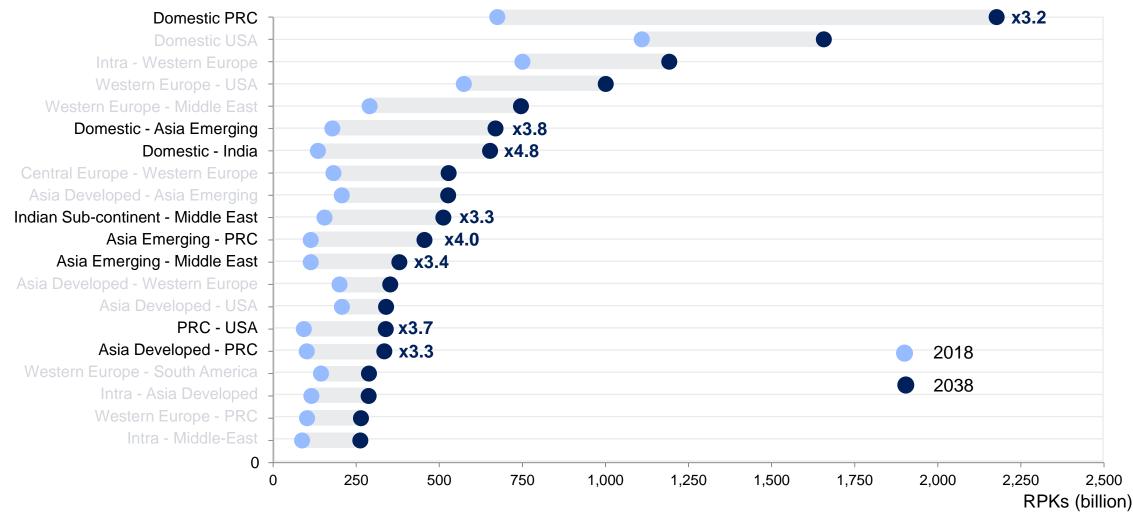


# Air transport becoming more balanced and resilient Origin & Destination traffic from/to each city



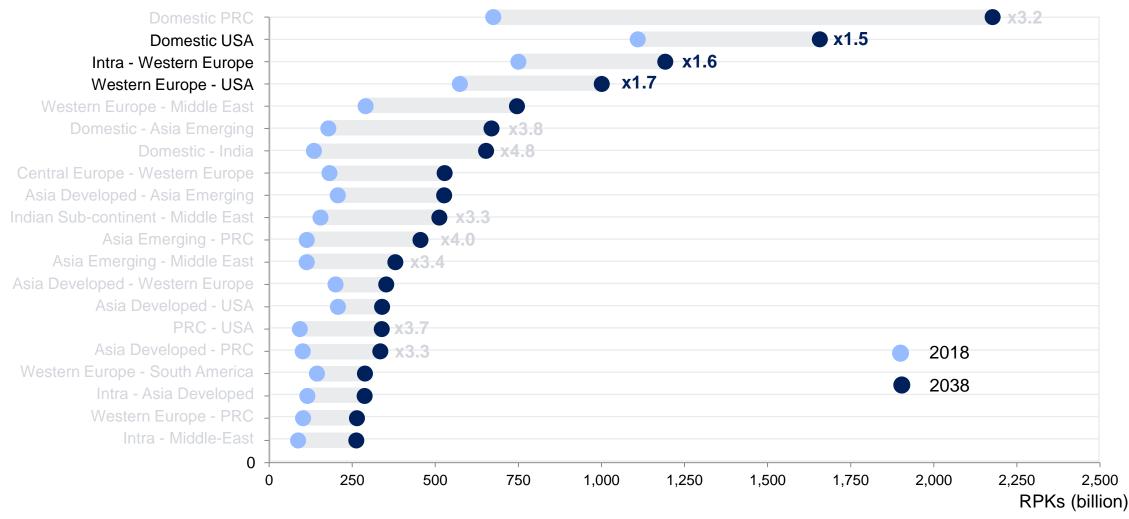
### Traffic is forecast to grow at 4.3% p.a.

#### Top 20 traffic flows (RPK)

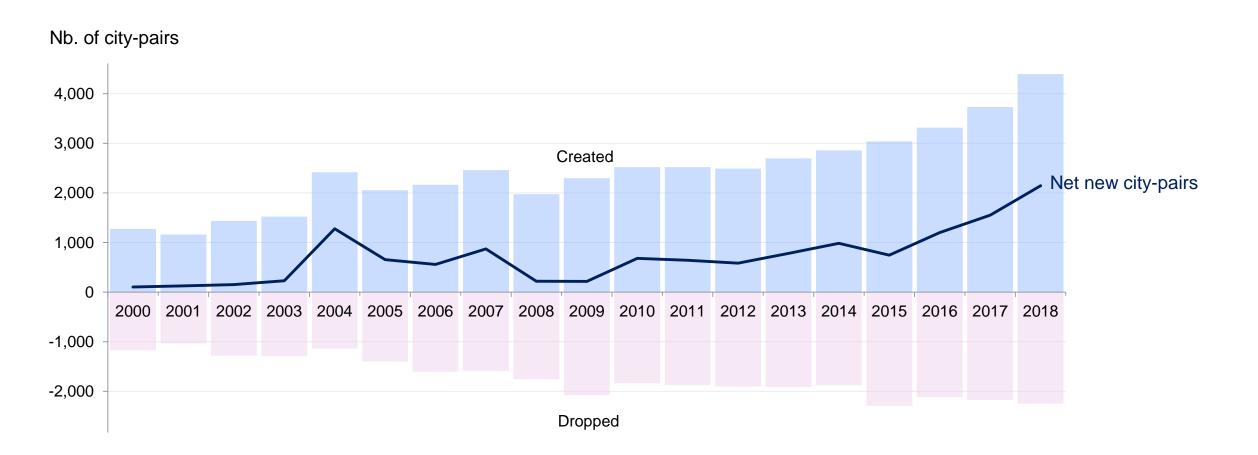


### Traffic is forecast to grow at 4.3% p.a.

#### Top 20 traffic flows (RPK)

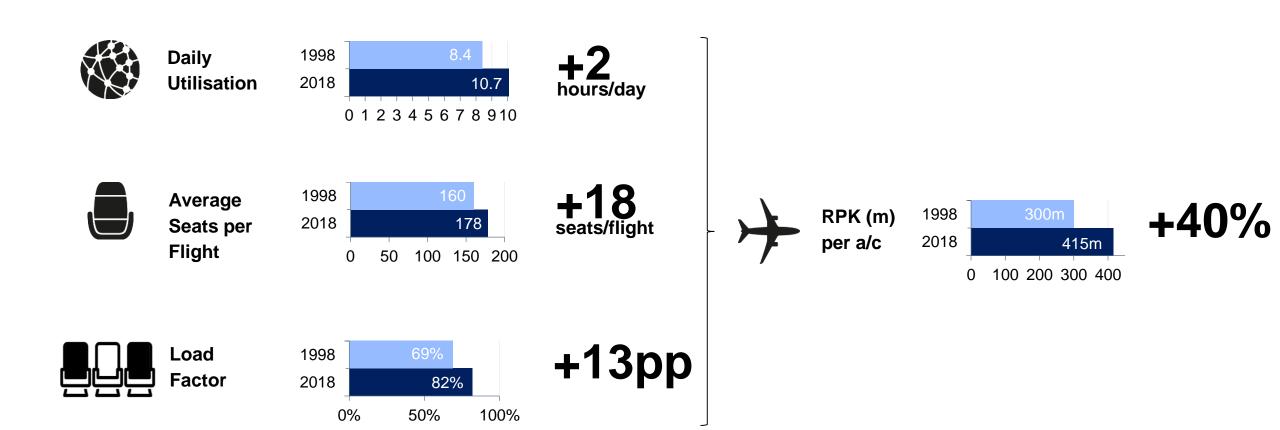


## Networks are growing with more net new routes created





## The air transport industry has delivered strong improvements in productivity

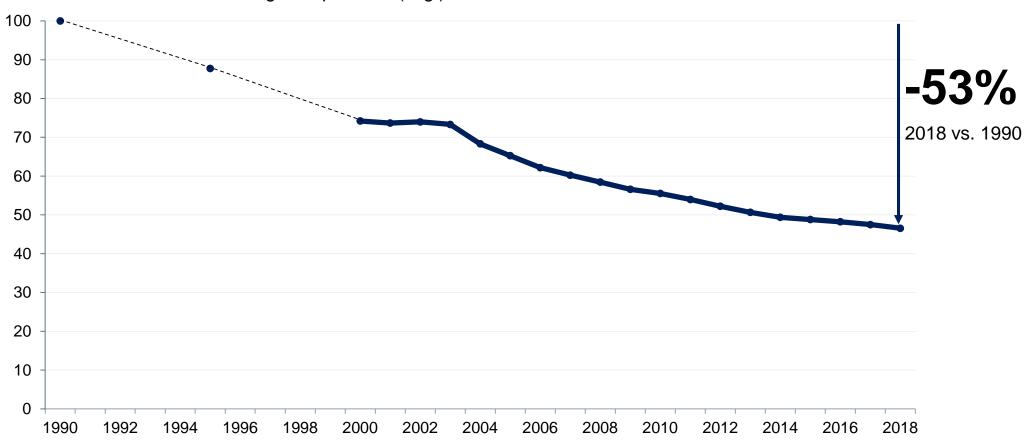




## Improved efficiency has delivered continuous fuel burn and CO<sub>2</sub> reduction

#### Fuel consumption & CO<sub>2</sub> emissions

Base 100 in 1990 based on Kilograms per RPK (avg.)





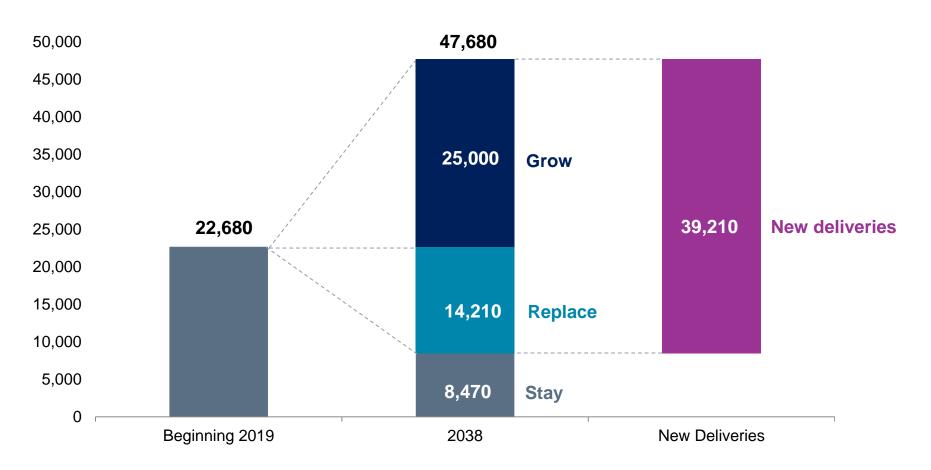
# Demand for ~39,200 new aircraft deliveries by 2038

|  | Airbus GMF18 | Airbus GMF19 |
|--|--------------|--------------|
| Gross Domestic Product 20-year CAGR    | 2.8%         | 2.8%         |
| Passenger Traffic 20-year CAGR         | 4.4%         | 4.3%         |
| Freight Traffic 20-year CAGR           | 3.7%         | 3.6%         |
| Start fleet<br>(Passenger & Freighter) | 21,450       | 22,680       |
| End fleet<br>(Passenger & Freighter)   | 47,990       | 47,680       |
| New Deliveries (Passenger & Freighter) | 37,390       | 39,210       |



## 36% of new deliveries for replacement, 64% for growth

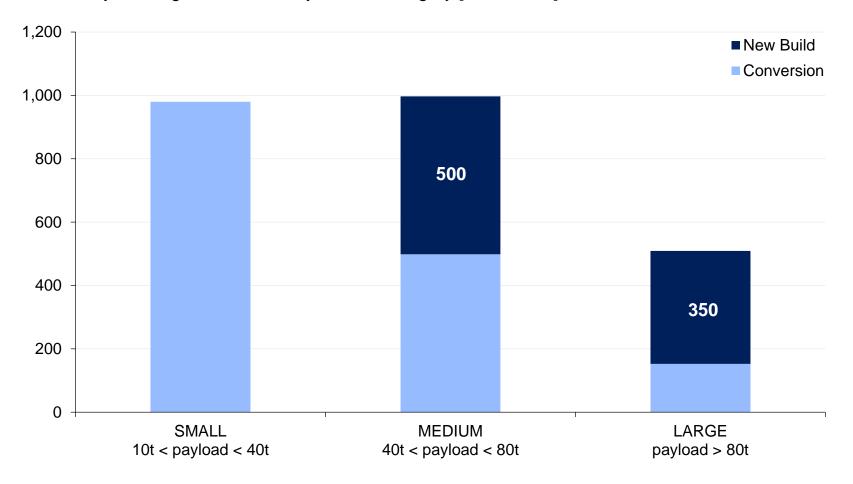
#### Number of aircraft





## Demand for some 850 new build freighter aircraft in the next 20 years

World 20-year freighter demand, by aircraft category [2019-2038]







# Global demand for 39,210 new passenger & freighter aircraft

# SMALL

29,720 aircraft

76% share of total new del.

# **MEDIUM**

5,370 aircraft

14% share of total new del.

# LARGE

**4,120** aircraft

10% share of total new del



# Our products & their core market segments







## Unbeatable fuel efficiency

Aircraft category



A220

A320 FAMILY

Versatility on short- to medium-haul operations

Step-change economics vs competitors

Superior singleaisle comfort

**AIRBUS** 

# Profitable partnership

**Aircraft category** 



#### A321XLR

All-NEO design: new engines, Airspace cabin

Up to 30% better cost per seat vs previous generation

#### A330neo

40 airlines already flying both Families on the same routes

**AIRBUS** 

# The all-new design widebody

Aircraft category



A350-900

A350-1000

Only all-new large widebody

>8,000 nm range

45t lower TOW vs competitor

Outstanding EIS

**AIRBUS** 

## Summary



Strong & Resilient passenger traffic growth Middle-class to increase by 50% by 2038 Air traffic (RPK) forecast to growth 4.3% p.a.

**39,210** new deliveries by 2038

38,360 passenger aircraft

850 freighters

~36% of deliveries for replacement

~64% for growth

76% Small (29,720 units)

14% Medium (5,370 units)

10% Large (4,120 units)